

## Cambridge IGCSE®

CANDIDATE NAME			
CENTRE NUMBER		CANDIDATE NUMBER	
DESIGN & TECHNOLOGY			0445/05
Paper 5 Graphi	c Products	For ex	camination from 2020
SPECIMEN PA	PER		1 hou
You must answ	er on the two A3 pre-printed answer sheets.		
You will need:	Two A3 pre-printed answer sheets (enclosed) Standard drawing equipment		
	CENTRE NUMBER  DESIGN & TE Paper 5 Graphi SPECIMEN PA You must answ	CENTRE NUMBER  DESIGN & TECHNOLOGY  Paper 5 Graphic Products  SPECIMEN PAPER  You must answer on the two A3 pre-printed answer sheets.  You will need: Two A3 pre-printed answer sheets (enclosed)	CENTRE NUMBER  CANDIDATE NUMBER  DESIGN & TECHNOLOGY  Paper 5 Graphic Products  SPECIMEN PAPER  You must answer on the two A3 pre-printed answer sheets.  You will need: Two A3 pre-printed answer sheets (enclosed)

### INSTRUCTIONS

- Section A: answer all questions.
- Section B: answer **one** question.
- Use an HB pencil for any drawings and a black or dark blue pen for any writing.
- Write your name, centre number and candidate number in the boxes at the top of the page and on both pre-printed answer sheets.
- Answer in the space provided on the answer sheets.
- Do **not** use an erasable pen, staples, paper clips, glue or correction fluid.
- Do **not** write on any bar codes.
- You may use a calculator.
- You may use standard drawing equipment, including coloured pencils.
- You must show all construction and projection lines clearly where appropriate.
- At the end of the examination, insert both sheets into this booklet. Do **not** punch holes in the cover and sheets or tie with string.

#### INFORMATION

- The total mark for this paper is 50.
- The number of marks for each question or part question is shown in brackets [ ].
- All dimensions are in millimetres.

This document has 4 pages. Blank pages are indicated.

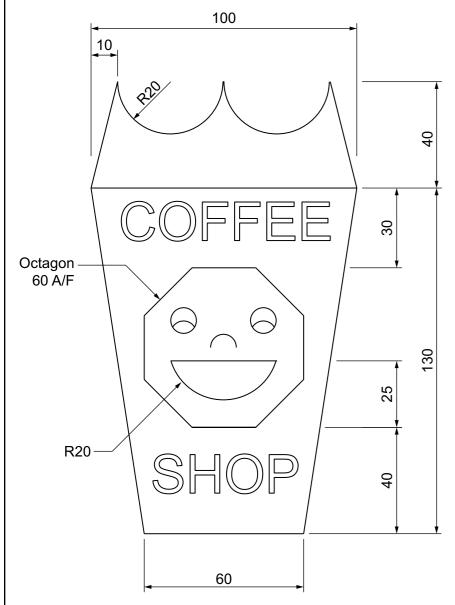
© UCLES 2017 [Turn over

**BLANK PAGE** 

#### Section A

Answer all questions in this section.

The logo design for a new coffee shop is shown below.



- Complete the full size view of the logo in the space provided to the right by drawing:
  - (a) the cup and crown outline

[3]

(b) the face on the cup.

[5]


**2** The logo is to be printed on the front page of a menu.

The page measures  $210 \times 140$ .

The logo is positioned in the centre of the page.

Draw the outline of the page around the logo.

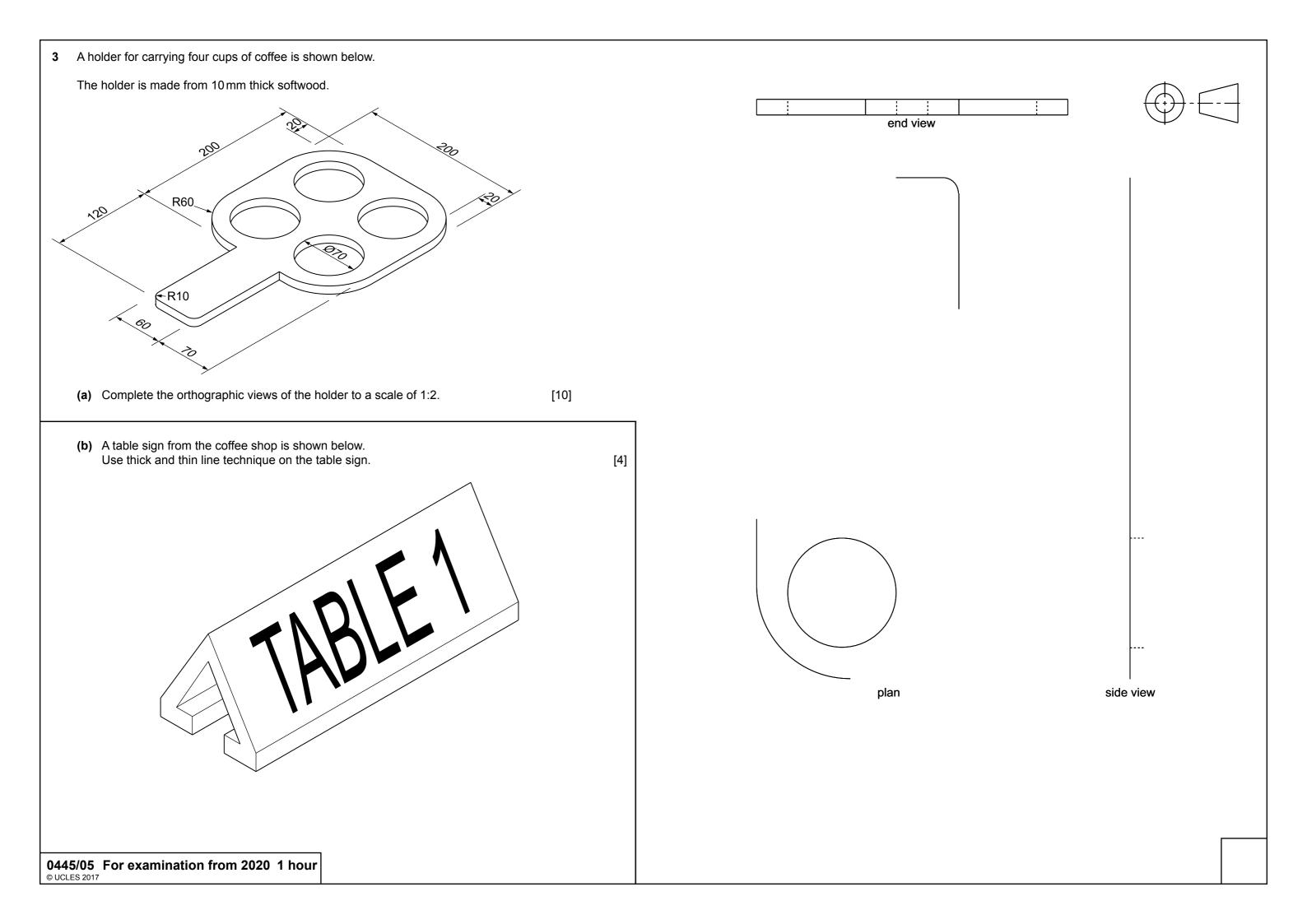
[3]



xamıner's
ise

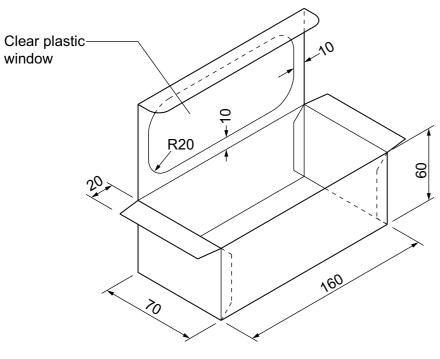
0445/05 For examination from 2020 1 hour © UCLES 2017

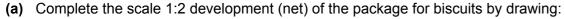
Centre number ..... Candidate number .....



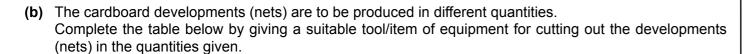
# (d) Orthographic views of a menu holder from the coffee shop are shown below. Section B Answer one question, either question 4 or 5, from this section. **4** A coffee mug is shown below. (a) Complete the drawing of the mug by constructing the elliptical shape of the top edge. SHOP 40 plan 100 90 120 side view front view Complete the full scale isometric view of the menu holder. [12] (b) (i) Identify two pieces of anthropometric information the designer would use when deciding on the size and shape of the mug handle. 1 ...... 2 ..... (ii) Explain how the two pieces of anthropometric information would be used in the design of the mug handle. **(c)** An image is to be printed onto the mug using thermochromic ink. Describe how using thermochromic ink will affect the image. 0445/05 For examination from 2020 1 hour © UCLES 2017 Candidate number ....... Candidate name ...... [Turn over Centre number ..... Specimen Answer Sheet 2 of 2

**5** A package for biscuits is shown below.





- (i) the remaining surfaces and glue tabs for the development (net) [10]
- (ii) the clear plastic window on the lid of the package. [4]




Quantities	Tool/Item of equipment		
1			
40			
8000			

(c) The recycling symbol shown below is to be printed onto the package.
State **two** reasons why symbols are used on packaging instead of written text.

1
2

[2]

[3]



(d) The results of a questionnaire on people's favourite biscuit flavour are shown below.

Biscuit	Chocolate	Custard	Jam	Ginger
Number	425	150	275	300

In the space below draw a bar chart to show the results of the questionnaire. Use labels and colour to enhance the appearance of the chart.

[6]

0445/05 For examination from 2020 1 hour @ UCLES 2017

**BLANK PAGE** 



Permission to reproduce items where third-party owned material protected by copyright is included has been sought and cleared where possible. Every reasonable effort has been made by the publisher (UCLES) to trace copyright holders, but if any items requiring clearance have unwittingly been included the publisher will be pleased to make amends at the earliest possible opportunity.